

## TABLE OF CONTENTS

### **CURB DETAILS**

EN5020 - SINGLE ROOF CURB WITH SUPPORT FRAMING

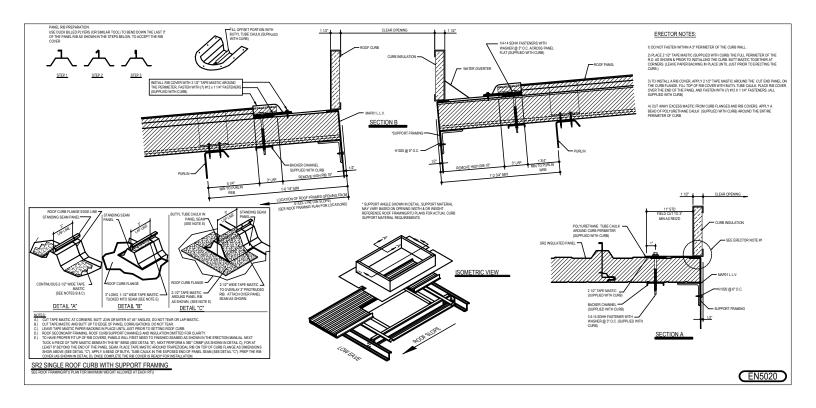
EN5030 - DOUBLE ROOF CURB

EN5099 - LIGHTWEIGHT ROOF CURB SUPPORT INSTALLATION

EN5100 - LIGHTWEIGHT ROOF CURB

#### EN5020 - SINGLE ROOF CURB WITH SUPPORT FRAMING

Download the DWG file by clicking here.



Issued: 10.09.20 (MR2020.11) CERTIFIED ERECTION DETAILS Detail Size (W x H): 4 x 2

Issued By: SLF

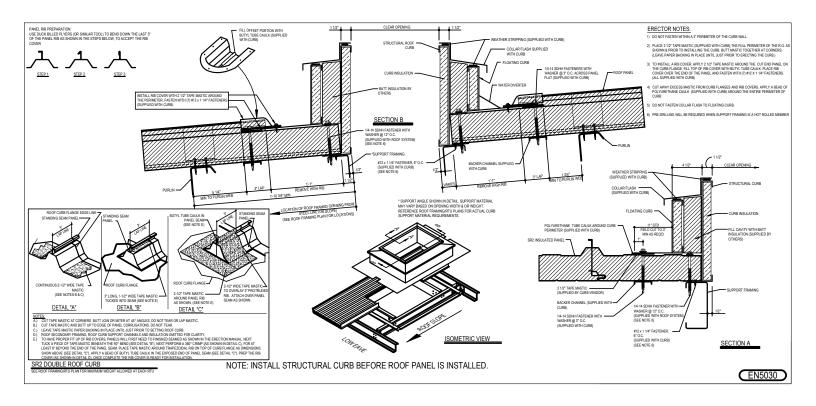


BUILDINGS GROUP

**SR2 INSULATED ROOF PANELS** 

#### EN5030 - DOUBLE ROOF CURB

Download the DWG file by clicking here.



Issued: 10.09.20 (MR2020.11) CERTIFIED ERECTION DETAILS Detail Size (W x H): 4 x 2

Issued By: SLF

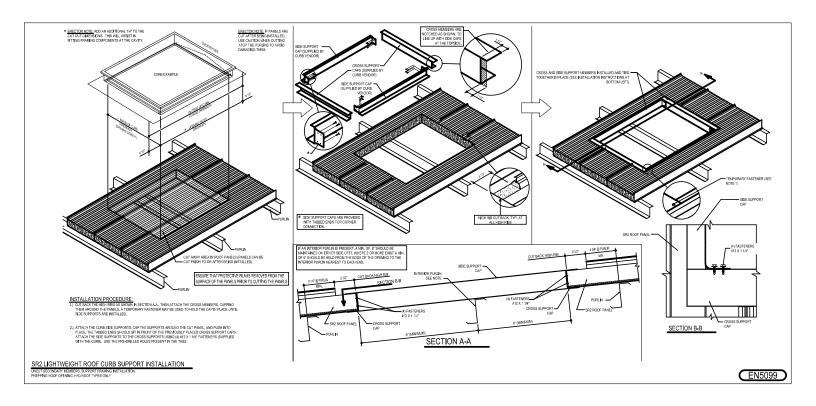


BUILDINGS GROUP

**SR2 INSULATED ROOF PANELS** 

### EN5099 - LIGHTWEIGHT ROOF CURB SUPPORT INSTALLATION

Download the DWG file by clicking here.



Issued : 06.01.20 (2020.012) **CERTIFIED ERECTION DETAILS** Detail Size (W x H) : 4 x 2

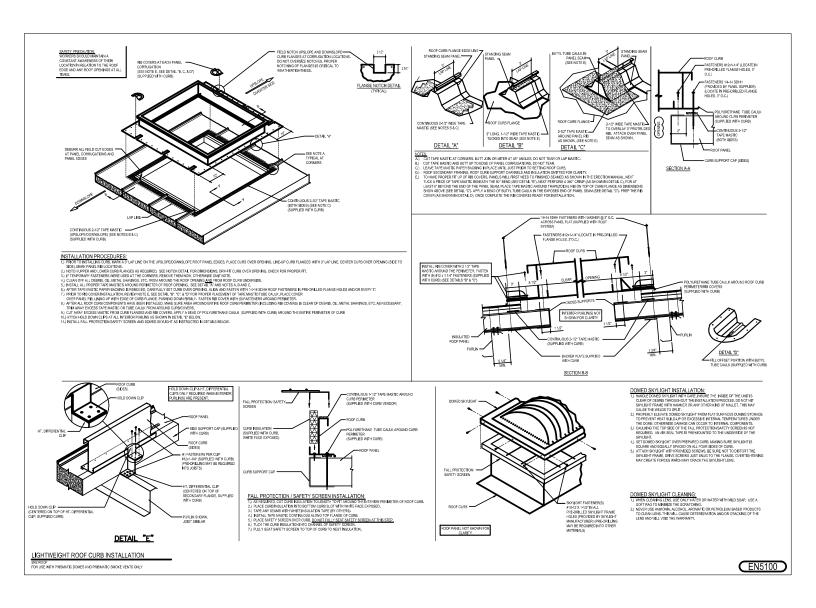
Issued By: CAH

# **□□□** STANDARD and LIGHTWEIGHT CURB DETAILS

**SR2 INSULATED ROOF PANELS** 

#### EN5100 - LIGHTWEIGHT ROOF CURB

Download the DWG file by clicking here.



: 06.01.20 (2020.012) Detail Size (W x H): 4 x 3 Issued **CERTIFIED ERECTION DETAILS** 

Issued By: CAH